

Determining the Costs of Elections

District of Columbia Board of Elections and Ethics

Presented By: Rokey Suleman

US Election Assistance Commission

Standards Board

Oklahoma City, Oklahoma

02/23/2011

Government of the District of Columbia



Election Costs

Total Agency Budget Data	2004	2005	2006	2007	2008	2009
Appropriations (w/out HAVA)	\$7,261,586	\$4,815,218	\$5,207,248	\$6,308,452	\$5,554,000	\$5,334,225
Expenditures (w/out HAVA)	\$6,484,325	\$4,325,350	\$4,683,549	\$5,963,887	\$5,244,615	\$4,093,412
Program Data						
Election Count	2	1	1	1	2	1
Registration	342,091	383,919	321,087	395,926	331,474	426,761
Turnout	107,845	230,105	109,781	122,356	176,835	266,871
Cost Driver Data						
Cost per Election						
Appropriated	\$3,630,793	\$4,815,218	\$5,207,248	\$6,308,452	\$2,777,000	\$5,334,225
Expended	\$3,242,163	\$4,325,350	\$4,683,549	\$5,963,887	\$2,622,307	\$4,093,412
Cost per Registered Voter						
Appropriated	\$21.23	\$12.54	\$16.22	\$15.93	\$16.76	\$12.50
Expended	\$18.95	\$11.27	\$14.59	\$15.06	\$15.82	\$9.59
Cost per Vote						
Appropriated	\$67.33	\$20.93	\$47.43	\$51.56	\$31.41	\$19.99
Expended	\$60.13	\$18.80	\$42.66	\$48.74	\$29.66	\$15.34

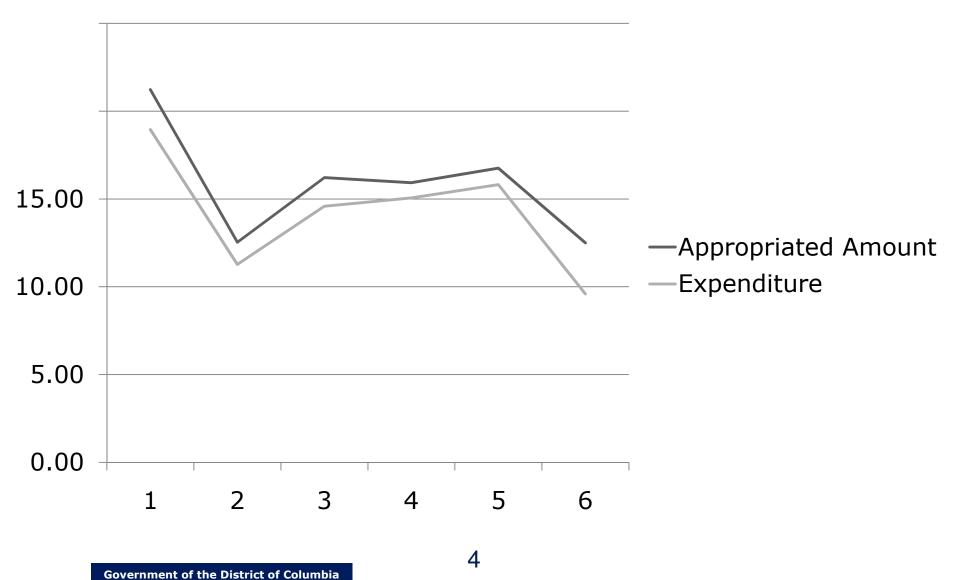


Election Costs



Costs: Registered Voter

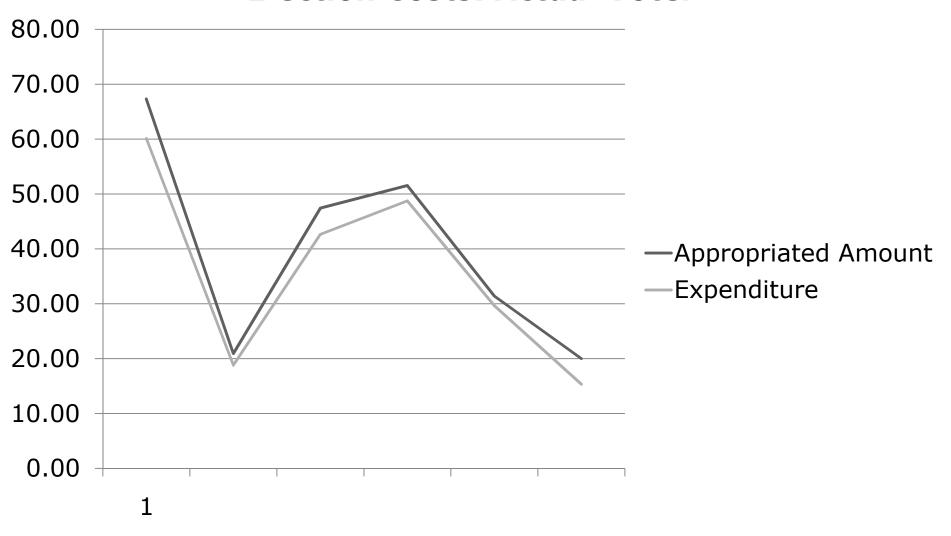
Election Costs: Registered Voter





Costs: Actual Voter

Election Costs: Actual Voter





Operation Costs

	FY 06	FY07	FY08	FY09
4001 - VOTER REGISTRATION	\$244,038	\$495,314	\$508,458	\$407,591
4002 - VOTER SERVICES	\$98,576	\$361,307	\$330,172	\$363,732
4004 - ELECTION OPERATIONS	\$2,173	\$3,277	\$2,254	\$1,902(M)



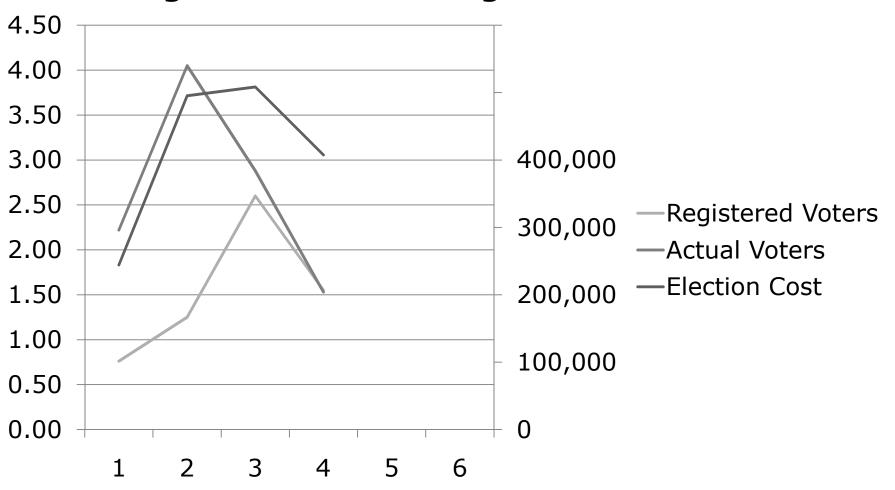
Voter Registration Costs

4001 - VOTER REGISTRATION	2006	2007	2008	2009
Budget Data				
Appropriations	\$249,371	\$286,743	\$459,130	\$412,725
Expenditures	\$244,038	\$495,314	\$508,458	\$407,591
Program Data				
Registration	321,087	395,926	331,474	426,761
Turnout	109,781	122,356	176,835	266,871
Cost Driver Data				
Cost per Voter Registered				
Appropriated	\$0.78	\$0.72	\$1.39	\$0.97
Expended	\$0.76	\$1.25	\$1.53	\$0.96
Cost per Vote				
Appropriated	\$2.27	\$2.34	\$2.60	\$1.55
Expended	\$2.22	\$4.05	\$2.88	\$1.53



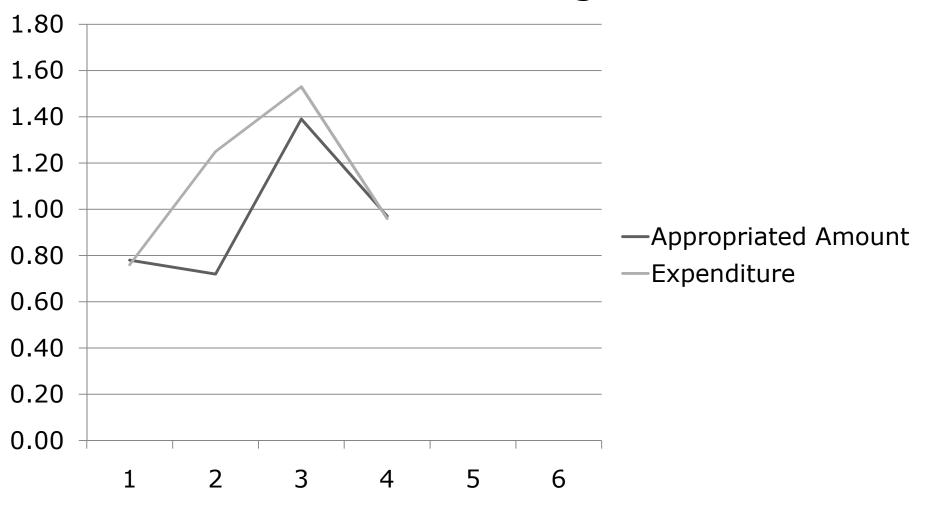
Registration Department

Registration Costs: Registered v. Actual





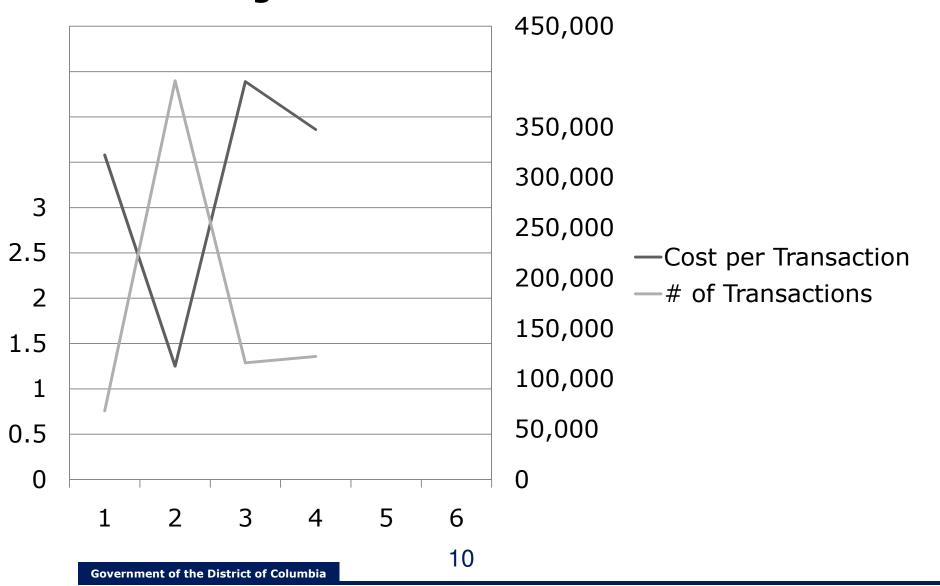
Election Costs: Voter Registration





Registration Activity

Registration Transaction Costs





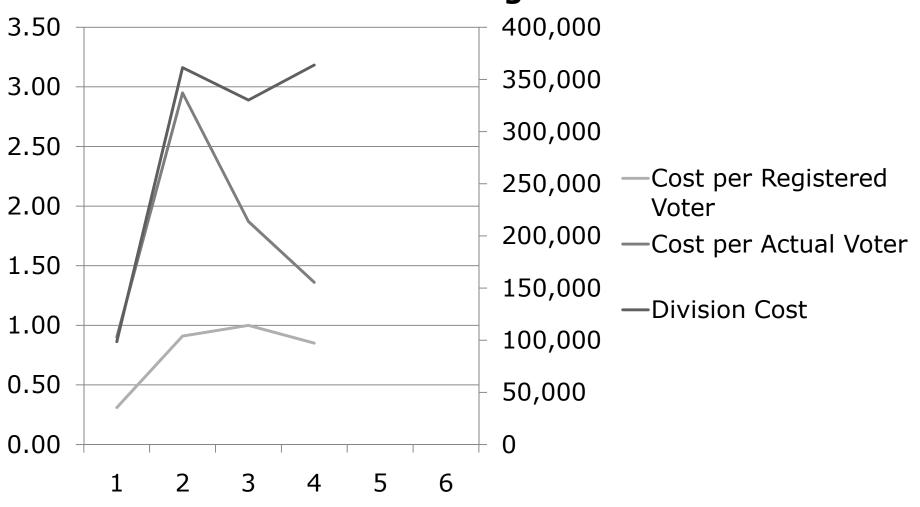
Voter Services Costs

4002 - VOTER SERVICES	2006	2007	2008	2009
Budget Data				
Appropriations	\$249,278	\$409,061	\$279,054	\$410,815
Expenditures	\$98,576	\$361,307	\$330,172	\$363,732
Program Data				
Registration	321,087	395,926	331,474	426,761
Turnout	109,781	122,356	176,835	266,871
Cost Driver Data				
Cost per Voter Registered				
Appropriated	\$0.78	\$1.03	\$0.84	\$0.96
Expended	\$0.31	\$0.91	\$1.00	\$0.85
Cost per Vote				
Appropriated	\$2.27	\$3.34	\$1.58	\$1.54
Expended	\$0.90	\$2.95	\$1.87	\$1.36



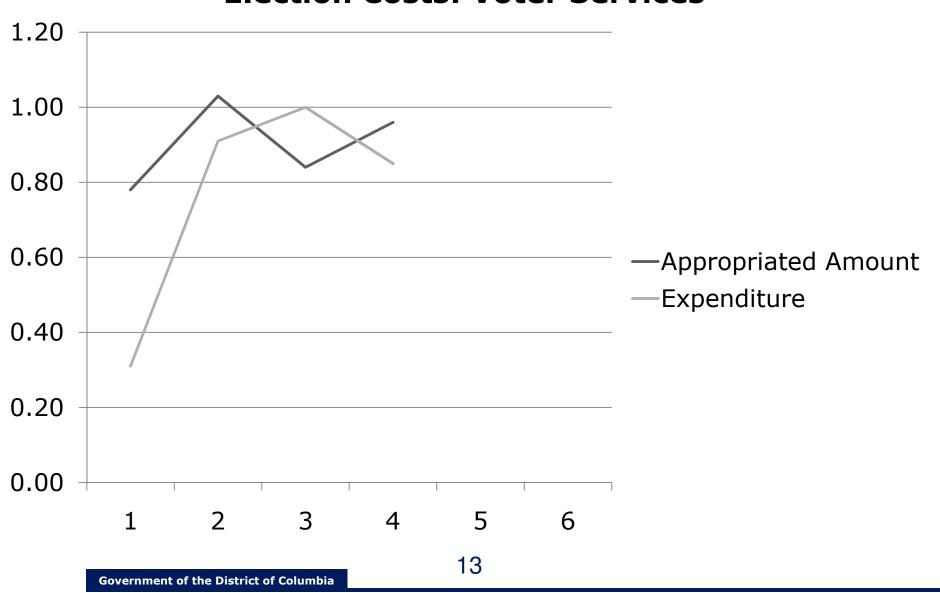
Voter Services

Voter Services Cost: Registered v. Actual





Election Costs: Voter Services





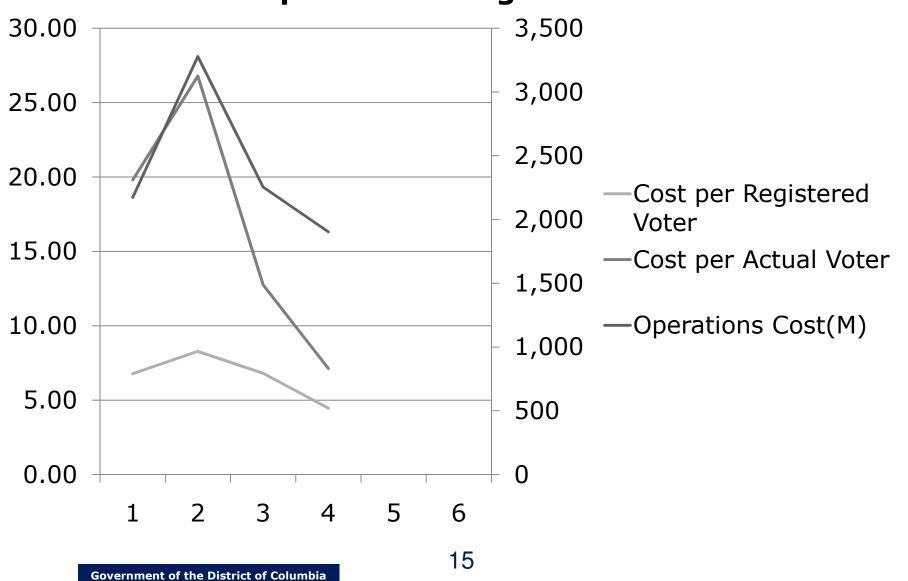
Election Operations

4004 - ELECTION OPERATIONS	2004	2005	2006	2007	2008	2009
Budget Data						
Appropriations	\$0	\$0	\$2,918,775	\$3,955,148	\$2,469,880	\$2,397,447
Expenditures	\$0	\$0	\$2,173,320	\$3,277,605	\$2,254,800	\$1,902,999
Program Data						
Registration	342,091	383,919	321,087	395,926	331,474	426,761
Turnout	107,845	230,105	109,781	122,356	176,835	266,871
Cost Driver Data Cost per Voter Registered						
Appropriated			\$9.09	\$9.99	\$7.45	\$5.62
Expended			\$6.77	\$8.28	\$6.80	\$4.46
Cost per Vote						
Appropriated			\$26.59	\$32.32	\$13.97	\$8.98
Expended			\$19.80	\$26.79	\$12.75	\$7.13
Government of the District of Columbia	14					



Operations Cost

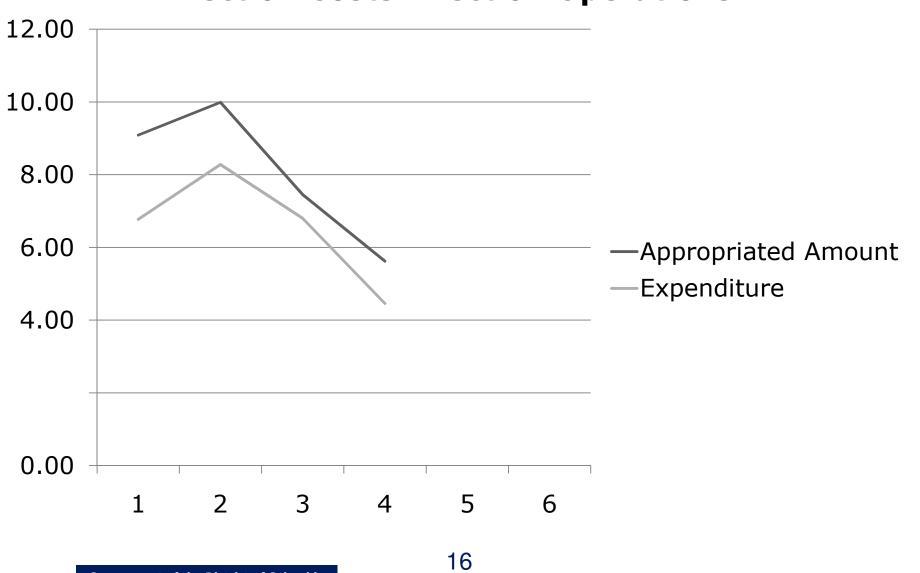
Election Operations: Registered v. Actual





Government of the District of Columbia

Election Costs: Election Operations





Wrap-up

What Does This Mean?